Cab Gates

A scissor gate and three styles of accordion gates are available.



Black Scissor gate



The Panelfold gate includes 3 clear acrylic inserts and simulated ratan inserts



The Visifold gate features a bronze frame with bronze acrylic inserts



The Clearfold gate features a clear anodized frame with clear acrylic inserts

- Cylindrical brass
- Cylindrical stainless steel
- Cylindrical bronze anodized aluminum
- Cylindrical clear anodized aluminum

About Savaria Concord

As a leading designer and manufacturer of elevators and lifts for over 30 years, Savaria Concord Lifts Inc. has thousands of satisfied customers. Our global operation continuously seeks to advance manufacturing processes in our own modern facilities, allowing us to offer exceptional value and shorter lead times, while never compromising product quality, safety or reliability.

As an active member of many trade associations, Savaria Concord is committed to the ongoing support of its customers and dealers alike. Authorized Savaria Concord dealers are carefully selected for their knowledge and experience, kept up-to-date with the latest technical and training sessions, and supported with our expert customer service. Get to know us, our products, and your local dealer, as we think the choice is clear - Savaria Concord Lifts Inc.

For more information about Savaria Concord products or to locate a dealer nearest you, please visit our web site.

www.concordelevator.com

2 stops with up to 10' of travel (up to 50' optional) 750 and 1,000 lb. rated capacity 36"W x 48"L cab size 80" cab height (92" clear overhead required) Cab entry/exit: same side or walk through Variable speed valve with Soft Start/Stop (36 fpm nominal) Self contained submersible hydraulic pump and motor Emergency alarm and stop buttons Emergency battery back-up for cab lighting and lowering 8" minimum pit depth Power: 230V 1 phase 60hz or 208V 3 phase 60hz Choice of six (6) melamine wall panels or plywood cab finish Solid ceiling with four recessed incandescent down lights Stainless steel or anodized aluminum cab operating panel Automatic or constant pressure push button operation Illuminated push buttons Digital floor and directional indicator Stainless steel or anodized aluminum rectangular hall call stations Clear or bronze anodized aluminum cab trim Cylindrical handrail in clear or bronze anodized aluminum Recessed plywood flooring Backed by the Savaria Concord Limited Warranty which covers the repair or replacement of any defective parts for a period of 36 months from date of shipment.

Additional Infinity Options 3, 4 or 5 stops with up to 50' of travel 36" x 54", or 36" x 60" cab sizes Custom cab sizes (up to 15 sq. ft.) 96" cab height (108" clear overhead required) 90 degree entry/exit cab options Side entry/exit cab options Hardwood cab flooring in cherry, maple or oak Telephone cabinet in brass, stainless steel or anodized aluminum Automatic swing door openers Automatic gate openers Two exit openings at one landing

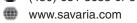
Authorized Savaria Concord dealer:

Exceptional Standard Features

Infinity Cab Features	S=standard	O=optiona
Cab Walls		
Melamine: Antique White, Ash	burn Cherry, Folks	tone,
Hard Rock Maple, Red Oak o	r Silken Maple	S
Recessed Melamine		0
Unfinished Oak Veneer		0
Clear Lacquered Recessed Ver Red Oak	eneer: Cherry, Map	le or O
Solid Raised Panel Hardwood Maple or Red Oak	: Cherry,	0
Ceilings		
Standard Architectural White		S
Clear Lacquered Veneer: Cher	rry, Maple or Red C	Oak O
Solid Finished Raised Panel H	ardwood: Cherry,	
Maple or Oak		0
Cab Entrance Trim		
Clear Anodized Aluminum		S
Bronze Anodized Aluminum		S
Gates		
Black Scissor		0
Panelfold (bronze frame, 3 cle	ar acrylic inserts)	0
Panelfold (clear anodized frame	e, 3 clear acrylic ins	serts) O
Clearfold (clear anodized frame	e with clear acrylic in	nserts) O
Visifold (bronze frame with bro	nze acrylic inserts)	0
Lights		
Recessed stainless steel down	n lights	S
Recessed brass down lights		0
Handrails		
Cylindrical clear anodized alun	ninum	S
Cylindrical bronze anodized al		S
Cylindrical stainless steel		0
Cylindrical brass		0
Cab Operating Panel		
Stainless steel		S
Clear anodized aluminum		S
Bronze anodized aluminum		S
Brass		0
Hall Call Stations		
Rectangular stainless steel		S
Rectangular clear anodized all	uminum	S
Rectangular bronze anodized		S
nectalidulai bidize alibbized		
Rectangular brass	dariiiidiri	0

SAVARIA CONCORD LIFTS INC. (MONTREAL)

4150 Highway #13, Laval, Quebec, Canada H7R 6E9 (450) 681-5655 or 800-931-5655 (450) 681-4745







107 Alfred Kuehne Blvd, Brampton, Ontario, Canada L6T 4K3

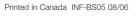
(905) 791-5555 or 800-661-5112 (905) 791-2222 www.concordelevator.com













Luxurious Value in Residential Elevators





The convenience and increased mobility that a residential elevator delivers can truly enhance your home and its resale value. Once you've decided to add this luxury to your home, Savaria Concord Lifts Inc. offers many options to choose from. We understand you demand high quality and excellent value for your investment. When you choose the Infinity® by Savaria Concord you get the best of both worlds. The Infinity is luxurious value, built reliably – just for you.

The Infinity - A Luxury Standard

Every Infinity elevator is designed and built to meet or exceed the strictest elevator, electrical, mechanical and building safety guidelines. Whether you are renovating, or building new, your dealer can easily incorporate the Infinity into your home.

The Infinity features many of the same construction materials as commercial elevators to ensure long-lasting reliability. The electronic systems are optimized for ease of installation, while the remote power unit provides a safety feature allowing full access for maintenance and the emergency systems. The high efficiency hydraulic drive system is dependable and provides an exceptionally smooth ride, while the submersible pump and motor are whisper quiet. With the industry-leading capacity of up to 1,000 lbs, your elevator provides maximum functionality. All in all, the Infinity standards reflect many features that are more costly options in its competitors.

Customizing Your Solution

No doubt, you've created your perfect home environment through thoughtful choices balanced with functionality and lifestyle. Rest assured that with Infinity, you can customize your elevator from construction configuration, to your preferred fixtures, giving you the perfect solution suited to your construction needs and design tastes.

Choose from a range of cab styles and sizes for traditional to modern homes and anything in between. Select your fixtures to complement and complete your solution. The information on the back may assist you in selecting the best options for your needs.

Choose from one of these configurations shown, or customize your own Infinity elevator with the wide range of options available.



Clear lacquered recessed oak veneer walls and oak

veneer ceiling, bronze anodized aluminum operating

clear acrylic inserts, finished oak floor.

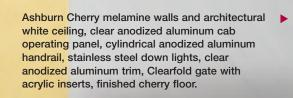
panel, cylindrical bronze handrail, bronze down lights, bronze anodized aluminum trim, Panelfold gate with Raised oak walls and ceiling, anodized bronze cab operating panel, cylindrical bronze handrail, bronze down lights, bronze anodized aluminum trim, Visifold gate with bronze acrylic inserts, finished oak floors.



Unfinished oak veneer walls and architectural white ceiling, clear anodized aluminum cab operating panel, cylindrical anodized aluminum handrail, stainless steel down lights, clear anodized aluminum trim, Clearfold gate with acrylic inserts, finished oak floor.

> Clear anodized aluminum cab sill and trim to match gate and fixtures. Also available in bronze anodized aluminum.

Front mounted gate maximizes usable floor space.



Cab Operating Panels and Hall Calls

- Sleek, easy-to-use, flush-mounted.
- Choose from clear anodized aluminum, bronze anodized aluminum, stainless steel, or brushed brass.

